

whalepumps.com

#### **COMPANY OVERVIEW**

Munster Simms Engineering, better known under the product brand name Whale, is an independent company engaged in the design, manufacture, marketing and selling of pumps, valves, faucets and plumbing (water systems) for use in mobile or low voltage environments.

For over 40 years Whale products have enjoyed a worldwide reputation for quality and reliability. They are exported to over 60 countries throughout the world and are used in many industries, ranging from the medical profession to construction





Whale Water Systems maintain their position at the forefront of industry applying the latest in manufacturing technology coupled with innovation. From concept right through to final specification and build, every Whale product is designed to meet your specific system requirements. Performance, cost, durability and reliability are all atributes of Whale products

Whale Water Systems offer a comprehensive range of products for many markets and industries. Specially designed pumps and products are available for Diesel Transfer, Catering, Medical, Portable Fluid Transfer, Vehicle Conversion, and Agriculture. Manufacturers express a distinct preference for Whale products.





General Industrial applications are served from our wide range of established products. Whale products are built to last, and can handle a wide variety of fluid types. These products may be adapted to suit specific requirements upon request. These are subject to volumes and technical feasibility. Should you need any help or advice regarding Whale products, please contact our Customer Service Department or contact your local distributor where our experts will be pleased to answer any queries you might have.

From initial selection and inspection of materials, right through to final product testing, rigorous standards of engineering are applied. The result is a quality product you can rely on in the harshest environments.

## **GUSHER URCHIN**

#### **FEATURES**

- Self primes when dry
- Can pump many liquids including diesel and light lubricating oil
- Pump head may be orientated in any direction
- Lightweight and robust
- Handle adjusts to any direction
- · Heavy-duty version has aluminium external parts
- Versions for chemical pumping

MODEL	ND9010 ND9210				
Hose Connections	25mm/38mm Stepped hose tail Smooth hose connections				
Weight	600g	1000g			
Maximum Lift	4 metres	4 metres			
Maximum Head	3 metres 3 metres				
Materials	Materials in contact with liquid: Moulded acetal, copolymer, glass filled polypropylene, nylon, stainless steel, Nitrile diaphragm	Materials in contact with liquid: Moulded acetal, copolymer, glass filled polypropylene, nylon, stainless steel, Nitrile diaphragm			
	<b>External Materials:</b> Diaphragm clamping ring & handle acetal co-polymer	<b>External Materials:</b> Diaphragm clamping ring & handle aluminium			
Service Kits	AK9011 Nitrile diaphragm, valves and circlips SK9004 Butyl rubber diaphragm, valves and circlips SK9005 Viton rubber diaphragm, valves and circlips				

# Compact Transfer Pump

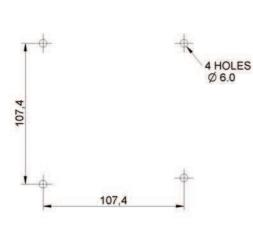


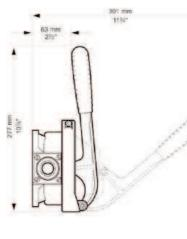
ND9010

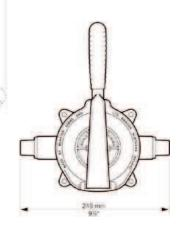
ND9210



NOTE: For chemical compatability please contact distributor







## **GUSHER URCHIN**

	GUSHER URCHIN Output in Litres per minute							
Lift in metres	At 90 Strokes/ minute 25mm	At 90 Strokes/ minute 38mm						
I	0.5	36*	49	47	68			
2	0.5	33	46	44	64			
3	0.5	31	43	40	55			

\* Stroke Volume 600ml

Tests carried out using cold water

## **Industrial Urchin Models**



Telescopic pipe, bung adapter, nozzle



Barrel Use



Splash guard

Chemical Transfer: Urchin Pumps are available for pumping acid and alkeline liquids, Hydrochloric Acid, Sulphuric Acid and Sodium Hydrochloride. For use with these and other chemicals contact Whale Pumps for details.

## Gusher 30

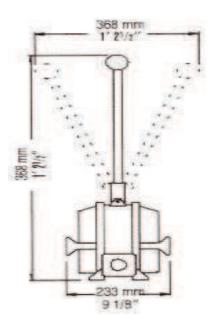
#### **FEATURES**

- Over 117 litres per minute
- Two diaphragms ensure pump continues working if one is damaged
- Double action pump
- Diecast aluminium alloy body
- Nitrile valves and diaphragms to cope with diesel
- No tools required for inspection or cleaning
- Easy maintenance



MODEL	ND3060	ND3070		
Description	Stand alone	Portable frame mounted		
Hose Connections	38mm (1 1/2") Smooth bore	hose connections		
Weight	I.47Kg	1.85Kg		
Maximum Head	4 metres	4 metres		
Materials	Materials in contact with liquid: LM6 alloy, Nitrile rubber compenments, stainless steel (18/8), Acetal co-polymer bushes, nylon handwheels			
Service Kits	AK3050 Contains diapragms,	valves and gasket		

N OTE: For chemical compatability please contact distributor



# **GUSHER 30**

GUSHER 30 Output in Litres per minute					
Lift in metres	Head in. metres	At 60 Strokes/ minute	At 70 Strokes/ minute		
0	0.5	100	117		
I	0.5	95	111		
2	0.5	95			

# Industrial Gusher 30 Models



ND3070



ND3060

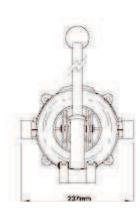
## **Gusher Titan**

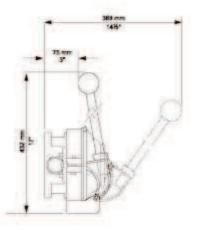
#### **FEATURES**

- 105 Litres (28 US gals)
- Easy to install
- Self priming
- Constructed from durable materials
- Easy removable clamp for quick maintenance
- Spring assisted outlet valve for easy priming
- Lightweight pump with light easy action

MODEL	ND4418 / ND4428	ND4424			
Hose Connections	38mm (1 1/2") Smooth bore hose connections				
Weight	1.47Kg	1.85Kg			
Maximum Head	4 metres	4 metres			
Materials	Materials in contact with liquid: Moulded acetal copolymer, gl stainless steel, chromed phos Neoprene <sup>TM</sup>				
Service Kits	AK4400 Neoprene <sup>TM</sup> parts for oil & diesel. Contains Dia				

NOTE: For chemical compatability please contact distributor







# **GUSHER TITAN**

GUSHER TITAN Output in Litres per minute					
Lift in metres	Head in. metres	At 60 Strokes/ minute	At 70 Strokes/ minute		
I	0.5	4*	126		
2	0.5	102	103		
3	0.5	88	95		

## Industrial Titan Models



ND4424 Portable Pump



ND 4428 Floor Mounted pump with long handle

# V Pump

#### **FEATURES**

- Ideal where space is limited
- Angled spout and adjustable height
- Rotating spout making filling of utensils easier
- 56 ml per stroke (up and down)
- Narrow mounting base allows installation for use between two sinks
- Delivers a smooth flow on each stroke









GP0650

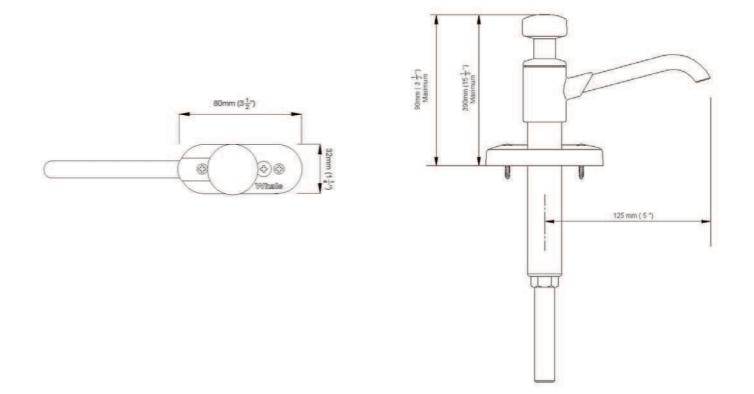
GP0642

GP0660

GP0655

Model	Hose Connections	Weight	Materials	Max. Operating Temp.	Flowrate	Max. Prime
GP0650	Inlet: 15mm quick connect Outlet: Spout	260G	Acetal copolymer Anodised aluminium alloy Nitrile + Neoprene	65 <sup>°</sup> C	8l / min Max.	3m (10ft)
CS0655	Inlet: 15mm quick connect Outlet: Spout	260G	Acetal copolymer Stainless steel 18/8 Viton	80°C	8l / min Max.	3m (10ft)
CS0642	Inlet: 1/8 BSPT Outlet: 6.75mm	460G	Acetal copolymer Stainless steel 18/8 Nitrile + Neoprene	65°C	8l / min Max.	3m (10ft)
CS0660	Inlet Outlet: I3mm	260G	Acetal copolymer Anodised aluminium Alloy Nitrile + Neoprene	65 <sup>°</sup> C	8l / min Max	3m (10ft)

### Vertical Self Priming Hand Pump



# **V** Pump Application Areas

- Medical
- Portable vending
- Mobile catering

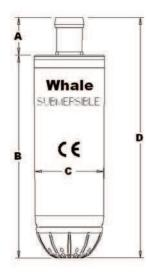
## **Submersible Pumps**

#### **FEATURES**

- Simple, compact and low-cost pump
- Self-venting design eliminates air locking
- Designed to be dropped into a water tank
- Low power consumption

MODEL	GP88/99 Series	GP92 Series			
Hose Connections	Suitable for 1/2" bore tubing				
Cable length	1.5 metres	1.5 metres			
Voltage	I2V D.C	24V D.C			
Rec. fuse size	8 Amps	3 Amps			
Maximum Head	8.5 metres	14 metres			
Materials	Materials in contact with liquid:	Materials in contact with liquid:			
	ABS, Polypropylene, Stainless steel, Nitrile, PVC	PC ABS copolymer, PBT, Stainless steel, Nitrile, PVC			
Duty Cycle	30 mins	30 mins			

**NOTE:** For customization and chemical compatibility please contact distributor



Model No.	А	В	D	E
GP8815	20mm	109mm	129mm	36mm
GP9216	25mm	l41mm	l 66mm	40mm

Self Venting Submersible Pump

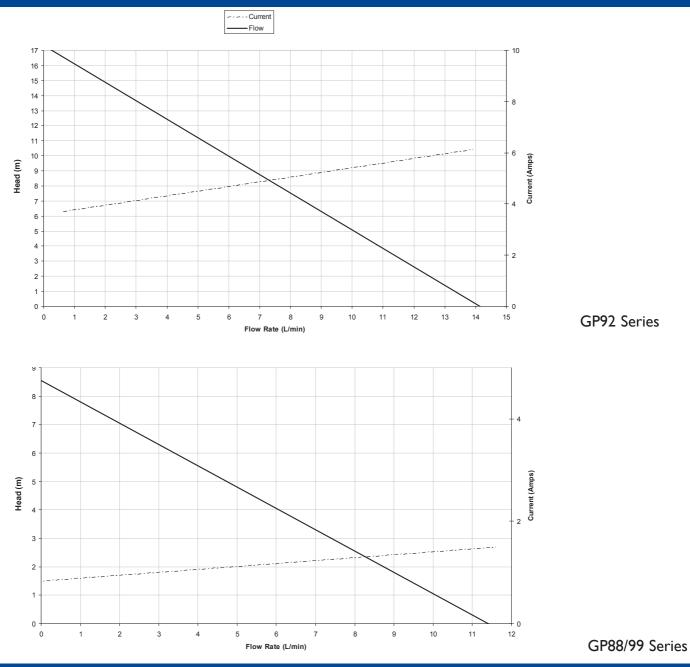


Self-venting Submersibles

In-line Pump



### **Performance Data**



**Product code** 

GP8815 - 12 Volt Self-venting submersible pump GP8825 - 24 Volt Self-venting submersible pump

- GP9216 12 Volt Self-venting submersible pump
- GP9955 12 Volt In-line pump
- GP9965 24 Volt In-line pump

### **GULPER PUMP RANGE**

#### **FEATURES**

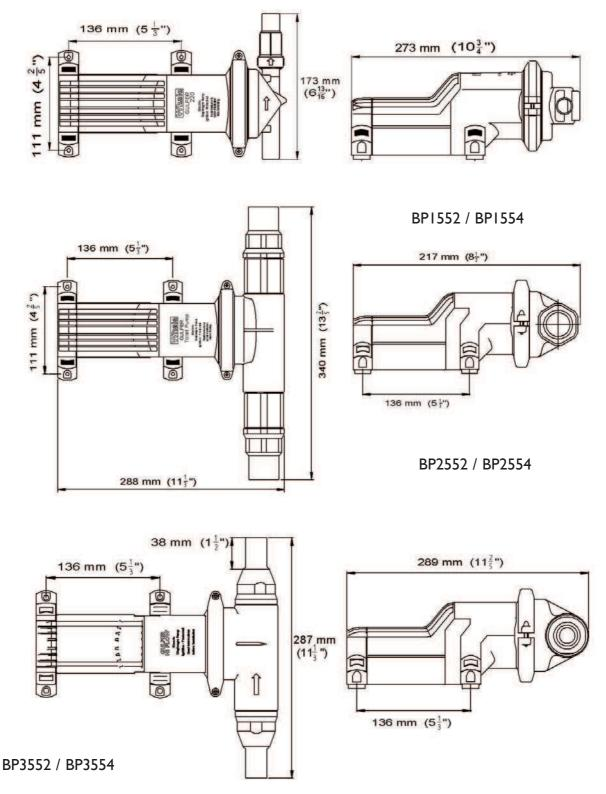
- Virtually unblockable
- Pumps air / liquid mixture
- No filter required
- Self Priming up to 9.8 feet
- Rotating Head allows Flexible Installation



#### **Model Specifications**

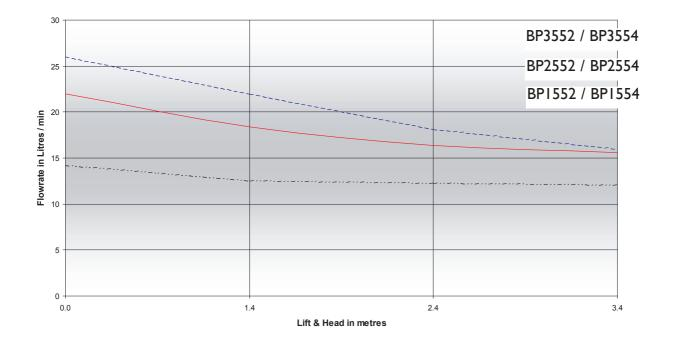
MODEL	BP1552 / BP1554	BP2552 / BP2554	BP3552 / BP3554	
Voltage (DC)	12V / 24V	12V/ 24V	12V/ 24V	
Recommended Fuse Size	5 amp / 2.5 amp Automotive	7.5 amp / 5 amp Automotive	7.5 amp / 5 amp Automotive	
Weight	1.75 Kg	2.12 Kg	2.12 Kg	
Hose Connections	l9mm	38mm	25.4mm	
Minimum Wire Size	1.5mm <sup>2</sup> (16AWG)	1.5mm <sup>2</sup> (16AWG)	1.5mm <sup>2</sup> (16AWG)	
Maximum Lift	4 metres	4 metres	4 metres	
Maximum Head	3 metres	3 metres	3 metres	
Materials	Glass-filled nylon, acetal, EPDM, Nitrile, stainless steel, brass & aluminium	Glass-filled nylon, acetal, EPDM, Nitrile, hypalon rubber, stainless steel, brass aluminium, Brass	Glass-filled nylon, acetal, EPDM, hypalon rubber, stainless steel, brass aluminium, Brass	

### **GULPER PUMP RANGE**





## **Performance Data**



# **Gulper Models**



BP1552 / BP1554



BP2552 / BP2554



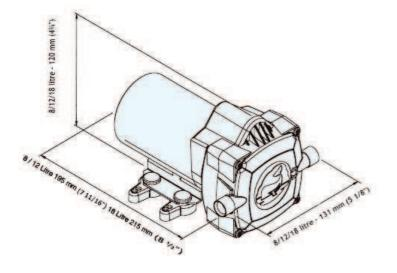
BP3552 / BP3554

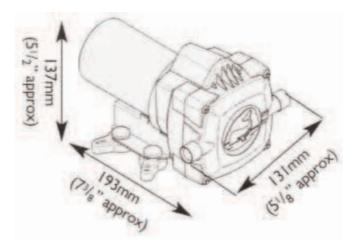
### WHALE AUTOMATIC PRESSURE PUMP RANGE

#### Features

- Probabaly the marine world's quietest range of pressure
- Especially flexible feet absorb system vibration to reduce moise further
- Retrofits any existing pump location
- Integral pressure switch (no external wires)
- Low power consumption giving greater battery life
- Splash proof (IP54)





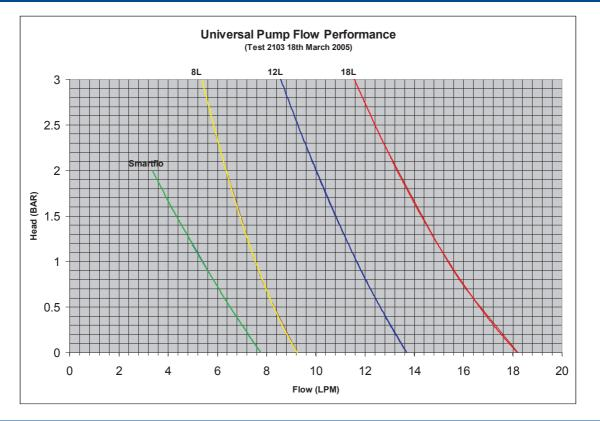


# WHALE AUTOMATIC PRESSURE PUMP RANGE

#### **Model Specifications**

MODEL	WHISP	PERFLO	UNIVERSAL			JI	ETFLO		
Product Code	UP0812	UP0815	UP1212	UP1214	UP1215	UP1225	UP1815	UP1825	
Recommended No. of of Outlets	2 to	o 3		3	to 4		4	4 to 6	
Open Flow Rate per min.	8 ltrs (2.2	US gals)		12 ltrs (3	.2 US gals)		18 ltrs	(4.75 US gals)	
Voltage (DC)			I2V DC	2		24 V DC	I2V DC	24V DC	
Cut Out Pressure	l bar/ 15 psi	3 bar/ 45 psi	I bar/ I5 psi	2 bar/ 30 psi			8 bar/ 5 psi		
Recommended Fuse Size	5 amp Automot					4 amp Automotive	2 amp Automotive	8 amp Automotive	
Weight		2.4 Kg (5.3 lbs) 2.9 Kg (6.4 lbs)						g (6.4 lbs)	
Inlet / Outlet Size			1/2" Male Ti	hread			3/4" №	1ale Thread	
Hose Connections	for	1/2" flexible hos EP9920 -	se use AS0314 ( Straight (suppl			ow,		N/A	
Semi- rigid Pipework Systems		For Quick Connect 15mm use WX1532 (not supplied with pump) For System 22 use WS2242   For Quick Connect 12mm use WX1232 (not supplied with pump) (not supplied with pump)   WX1542 (not supplied with pump) WX1542 (not supplied with pump)						with pump) For ct 15mm use	
Materials in contact with liquid		Glass fill	ed polypropyle	ne, monoprene	e, Nitrile, stair	nless steel			
Service Kits		AK1317 (Microswitch Kit)							
Minimum Wire Size	2.5mm <sup>2</sup> (13AWG)								
Maximum Head	I 0m (33ft)   30m (98ft)   I 0m(33ft)   20m (66ft)   30m (98ft)								
Maximum Lift	3m (10ft)								

## **Performance Data**



# **Universal Models**



Whisperflo -UP0812 / UP0814



Universal -UP1212 / UP1214 / UP1215 / UP1225



Jetflo -UP1815 / UP1825