

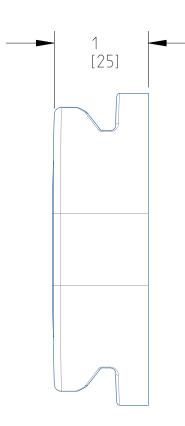
NOTES:

Α

11. MOUNTING FASTENERS TO BE #8 MINNKOTA SUPPLIED SELF DRILLING SCREWS

CAUTION: ALWAYS WE JOHNSON OUTDOORS IN HAVE THE SKILLS, EXF HELP OF AN AUTHORIZ

		1									
REVISIONS											
REV.	ECN NO	D. DESCRIPTION	BY	DATE							
А	44080	RELEASE FOR PRODUCTION	JRL	16JUN2023							

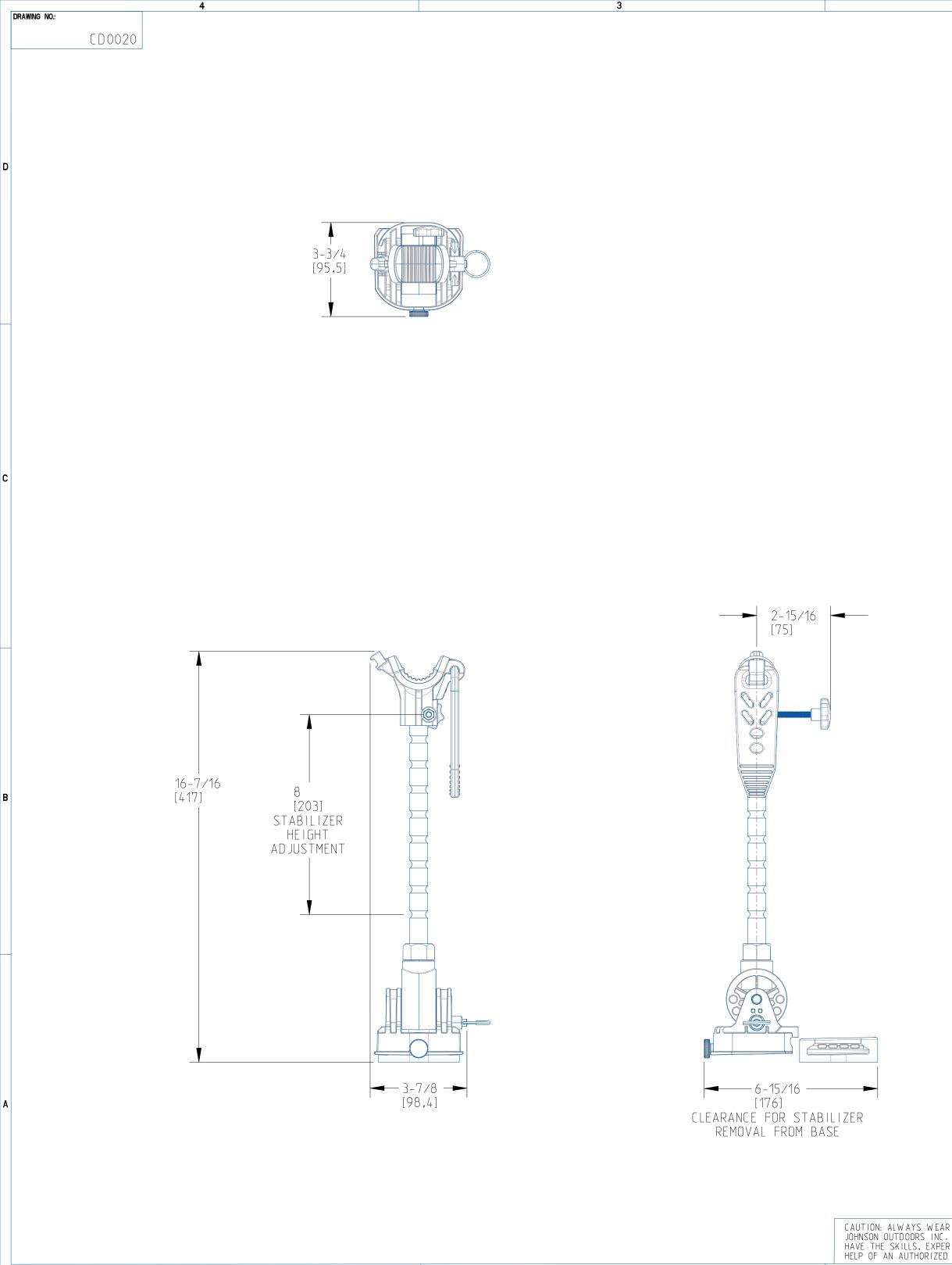


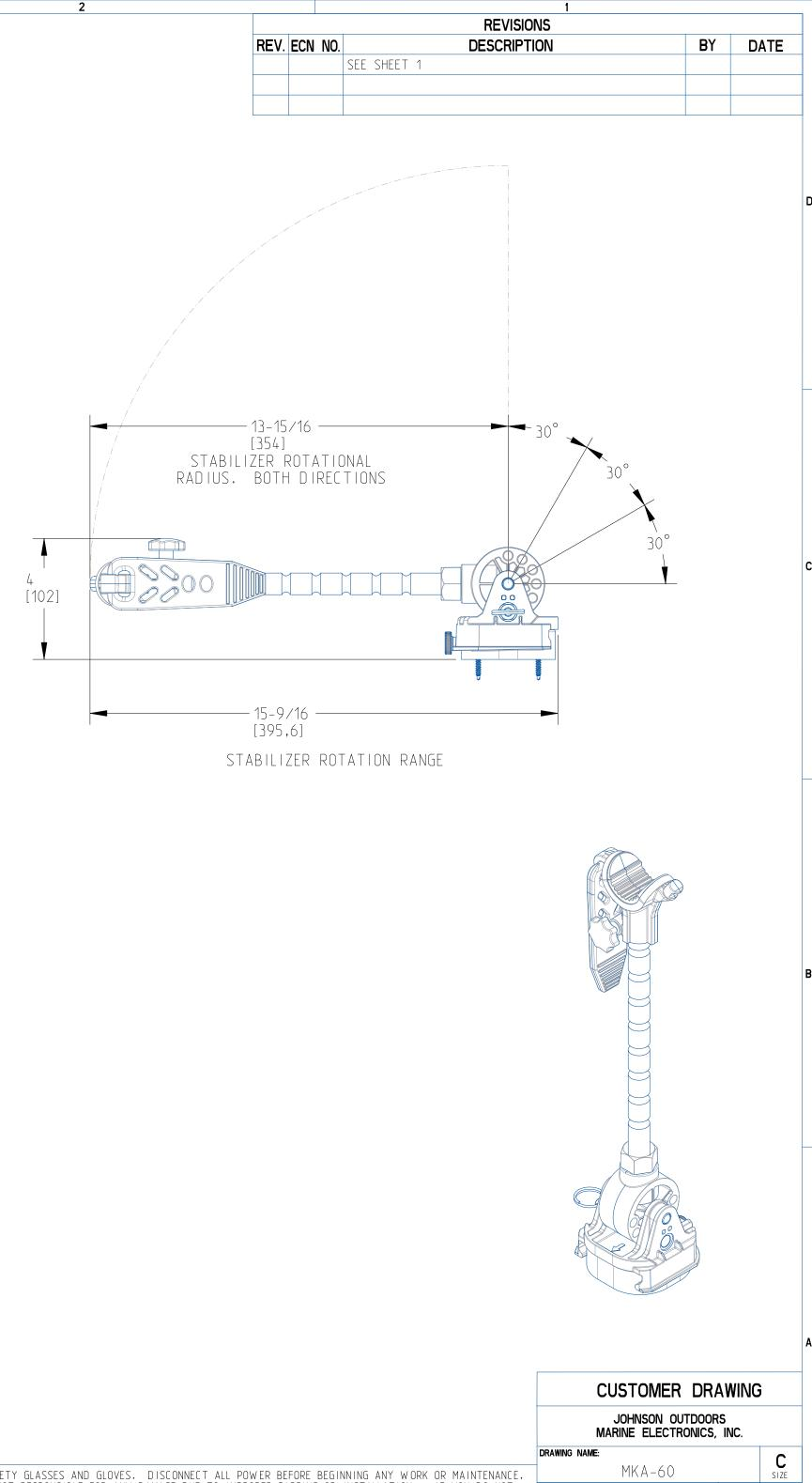
2

CUSTOMER DRAWING											
JOHNSON OUTDOORS MARINE ELECTRONICS, INC.											
DRAWING NAME:		C									
MKA-60		SIZE									
DRAWING NO.:	U/M:	REV.:									
CD0020	IN.	A									

1

VEAR	SAFET	Y GLASSES	AND GL	OVES. DIS	SCONNECT A	ll power	BEFORE	BEGINNING	ANY '	WORK OR	MAINTEI	NANCE.
INC.	IS NO	F RESPONS	IBLE FOR	ANY DAMA	GE DUE TO	IMPROPER	RIGGINO	5 OR INSTA	ALLAT II	ON. IF	YOU DO	NOT
XPER	IENCE	AND TOOLS	TO PER	FORM THE I	FOLLOW ING	MAINTENAM	ICE AND	REPAIRS,	WE RE	ECOMMENE	I YOU SE	EK THE
IZED	SERVI	EE CENTER	. OR CO	INTACT OUF	? TECHNICAI	L SERVICE	DEPART	MENT BY D	IALING	5 800-22	7-6433.	





DRAWING NO .:

CD0020

U/M: REV.:

А

IN.

AR	SAFET	Y GLASSES	AND	GLOVES.	DISCO	NNECT A	ALL POWER	BEFORE	BEGINNING	5 ANY	W ORK	OR	MAINTENA	NCE.
С.	IS NOT	RESPONS	IBLE FI	OR ANY	DAMAGE	DUE TO	I IMPROPER	RIGGINO	5 OR INST	ALLAT	ION.	١F	YOU DO N	OT
PER	IENCE /	AND TOOLS	ΤΟ Ρ	ERFORM	THE FOL	LOW ING	MAINTENA	NCE AND	REPAIRS,	WEF	RECOMME	END	YOU SEEK	THE
FN	SERVIC	F CENTER.	. NR	CONTAC	T NHR T	FCHNICA	I SERVICE	DEPART	MENT BY I	λιαικ	IG 800-	227	-6433.	