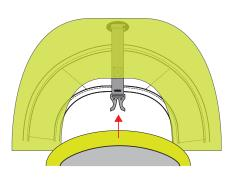
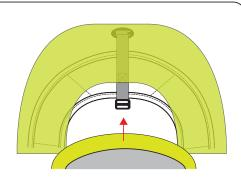
Spinlock Sprayhood Fitting Instructions

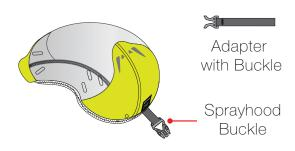
Sprayhood attachment points on Deckvest

Note: Sprayhoods are fitted in front of bladder





Deckvest Cento



1. Thread adapter through buckle

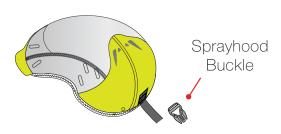


2. Then back over through buckle



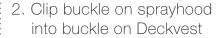
Note: Allow 70mm of webbing from buckle to sprayhood

Deckvest Lite pre 2017



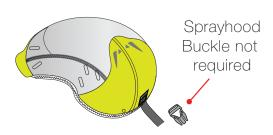


1. Thread buckle on to webbing





Deckvest Lite + / Lite 2017 > 5D 170N / 275N DURO / SOLAS



1. Thread Webbing through buckle



2. Then back over through buckle



Note: Allow 70mm of webbing from buckle to sprayhood